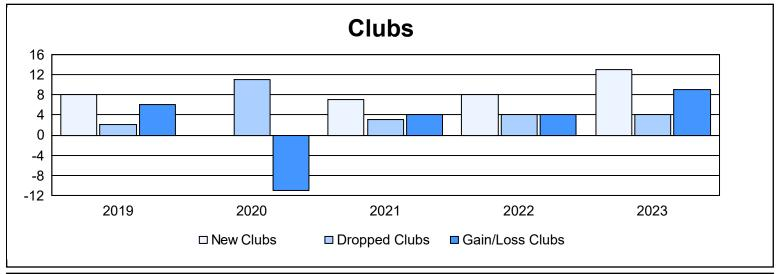
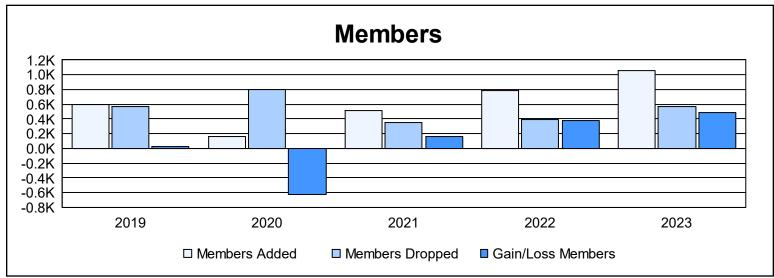
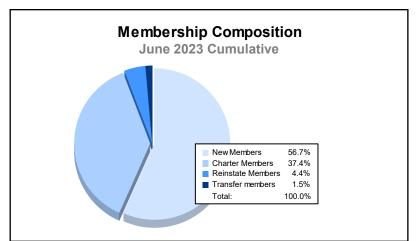
District 320 A

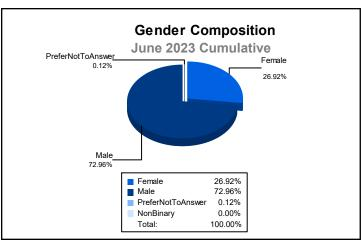
As of June 2023 Cumulative

Year	New Clubs	Dropped Clubs	Gain/ Loss Clubs	New Members	Charter Members	Reinstate Members	Transfer Members	Total Member Added	Total Members Dropped	Gain/ Loss Members
2018-2019	8	2	6	305	197	91	1	594	567	27
2019-2020	0	11	-11	119	15	12	20	166	794	-628
2020-2021	7	3	4	234	253	19	5	511	356	155
2021-2022	8	4	4	487	241	46	8	782	398	384
2022-2023	13	4	9	597	394	46	16	1,053	571	482
Average	7	5	2	348	220	43	10	621	537	84









MBR0065 Page 2 of 2 5/10/2024 0:28:09PM